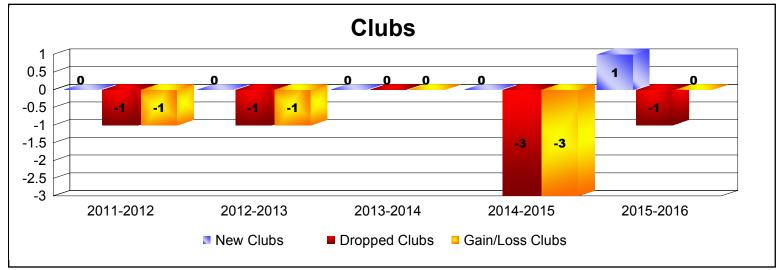
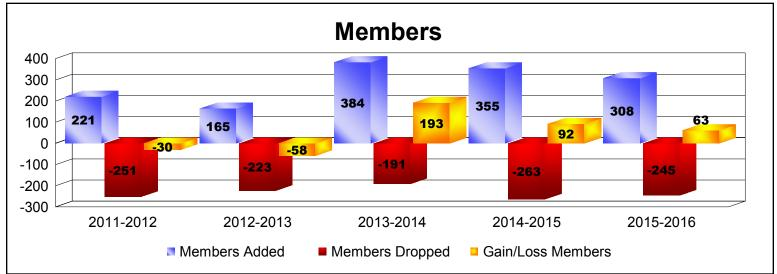
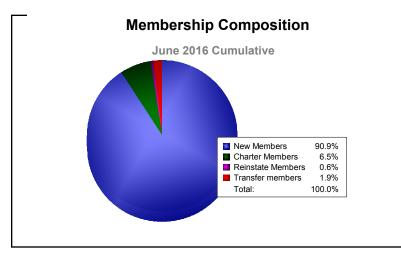
District 331 B

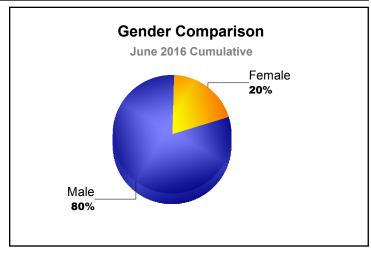
As of June 2016 Cumulative

Year	New Clubs	Dropped Clubs	Gain/ Loss Clubs	New Members	Charter Members	Reinstate Members	Transfer Members	Total Member Added	Total Members Dropped	Gain/ Loss Members
2011-2012	0	-1	-1	207	0	1	13	221	-251	-30
2012-2013	0	-1	-1	164	0	0	1	165	-223	-58
2013-2014	0	0	0	379	0	2	3	384	-191	193
2014-2015	0	-3	-3	352	0	2	1	355	-263	92
2015-2016	1	-1	0	280	20	2	6	308	-245	63
Average	0	-1	-1	276	4	1	5	287	-235	52









MBR0065 Page 1 of 1 9/15/2016 10:43:44AM